EZ-LIGHT K90L



Datasheet

Large one to five color indicator with flashing input control

- Bright, uniform indicator light
- All models have flashing input control
- · Models are available with up to five colors in one device
- Rugged IP67-rated design
- 12 to 30 V dc operation



Model	No. of Colors	Colors	Input	Connection
K90LGPQ		Green		
K90LRPQ		Red	-	
K90LYPQ		Yellow	PNP	
K90LBPQ	-	Blue		5-pin M12/Euro-style Quick Disconnect
K90LWPQ	1	White		
K90LGNQ		Green		
K90LRNQ		Red	-	
K90LYNQ	-	Yellow	NPN	
K90LBNQ		Blue		
K90LWNQ	-	White	-	

Model	No. of Colors	Colors	Connection	Input	
K90LGRPQ	2	Green, Red	5-pin M12/Euro-style Quick		
K90LGYRPQ	3	Green, Red, Yellow	Disconnect		
K90LBGYRPQ	4	Blue , Green, Yellow, Red	8-pin M12/Euro-style Quick	PNP	
K90LWBGYRPQ	5	White, Blue, Green, Yellow, Red	Disconnect		
K90LGRNQ	2	Green, Red	5-pin M12/Euro-style Quick		
K90LGYRNQ	3	Green, Red, Yellow	Disconnect		
K90LBGYRNQ	4	Blue , Green, Yellow, Red 8-pin M12/Euro-style Quick		NPN	
K90LWBGYRNQ	5	White, Blue, Green, Yellow, Red	Disconnect		

Integral quick disconnect models are listed; a mating cordset is required (see Accessories on page 4).

- To order the 150 mm (5.9 in) PVC pigtail with quick disconnect models, replace Q with QP in the model number, for example, K90LGYRQP.
- To order the 2 m (6.5 ft) cable modes, omit the suffix Q in the model number, for example, K90LGYR.



Specifications

Supply Voltage and Current

12 to 30 V dc 475 mA maximum at 12 V dc 175 mA maximum at 30 V dc

Supply Protection Circuitry

Protected against reverse polarity and transient voltages

Input Response Time

75 ms maximum

Adjustments

1.6 Hz flash rate via flash input wire

Connections

Integral 5-pin M12/Euro-style male quick disconnect (QD); Integral 8-pin M12/ Euro-style male quick disconnect (QD); 150 mm (6 in) PVC cable with a 5-pin M12/Euro-style male quick disconnect (QD); 150 mm (6 in) PVC cable with a 8-pin M12/Euro-style male quick disconnect (QD); or 2 m (6.5 ft) unterminated PVC-jacketed cable depending on the model

Construction

Base and dome: Polycarbonate

Environmental Rating

IEC IP67; Enclosure UL Type 4X, 13

Vibration and Mechanical Shock

All models meet Mil Std. 202F requirements. Method 201A (vibration: 10 Hz to 60 Hz max., double amplitude 0.06 inch, maximum acceleration 10G). Also meets IEC 947-5-2 requirements: 30G 11 ms duration, half sine wave.

Operating Conditions

-40 °C to +50 °C (-40 °F to +122 °F)

Certifications





Light Characteristics

Color	Typical Wavelength or Color Temperature	Typical Intensity
Red	625 nm	65 lumens
Yellow	590 nm	35 lumens
Green	525 nm	150 lumens
Blue	470 nm	55 lumens
White	6000–7100 K	200 lumens

Indicators

1 to 5 colors, depending on the model

Only one color can be on at a time. The higher color number overrides the lower color number.

Required Overcurrent Protection



WARNING: Electrical connections must be made by qualified personnel in accordance with local and national electrical codes and regulations.

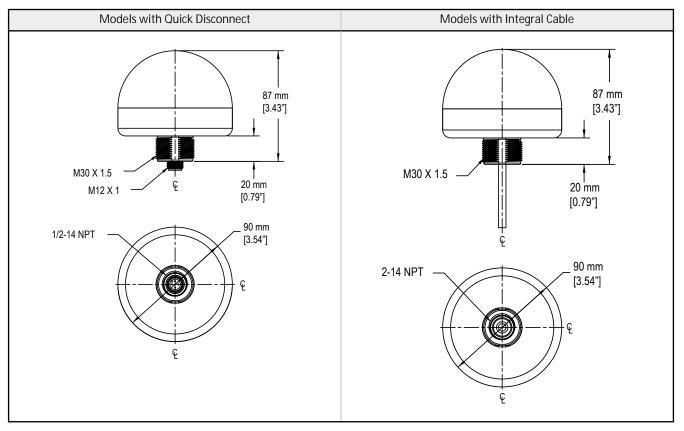
Overcurrent protection is required to be provided by end product application per the supplied table.

Overcurrent protection may be provided with external fusing or via Current Limiting, Class 2 Power Supply. Supply wiring leads < 24 AWG shall not be spliced.

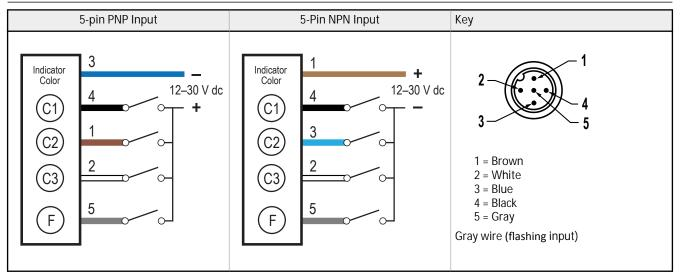
For additional product support, go to www.bannerengineering.com.

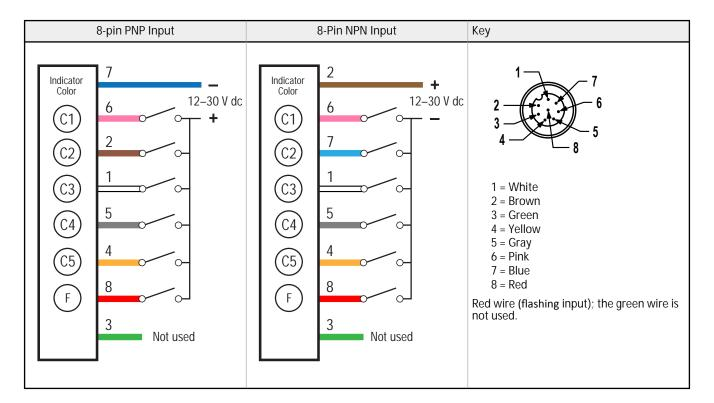
Supply Wiring (AWG)	Required Overcurrent Protection (Amps)
20	5.0
22	3.0
24	2.0
26	1.0
28	0.8
30	0.5

Dimensions



Wiring





Accessories

Cordsets

5-Pin Threaded M12/Euro-Style Cordsets—Single Ended				
Model	Length	Style	Dimensions	Pinout (Female)
MQDC1-501.5	0.50 m (1.5 ft)		− 44 Typ	
MQDC1-506	1.83 m (6 ft)			
MQDC1-515	4.57 m (15 ft)	Straight		
MQDC1-530	9.14 m (30 ft)		ø 14.5 —	12
MQDC1-506RA	1.83 m (6 ft)			4
MQDC1-515RA	4.57 m (15 ft)		32 Typ. [1.26"]	1 = Brown
MQDC1-530RA	9.14 m (30 ft)	Right-Angle	M12 x 1 0 14.5 [0.57"]	2 = White 3 = Blue 4 = Black 5 = Gray

8-Pin Threaded M12/Euro-Style Cordsets with Open-Shield					
Model	Length	Style	Dimensions	Pinout (Female)	
MQDC2S-806	1.83 m (6 ft)				
MQDC2S-815	4.57 m (15 ft)		44 Typ		
MQDC2S-830	9.14 m (30 ft)	Straight		2	
MQDC2S-850	15.2 m (50 ft)	-	M12 x 1 ø 14.5		
MQDC2S-806RA	1.83 m (6 ft)				
MQDC2S-815RA	4.57 m (15 ft)			32 Typ 1.26"] ■	1 = White 2 = Brown
MQDC2S-830RA	9.14 m (30 ft)				3 = Green
MQDC2S-850RA	15.2 m (50 ft)	Right-Angle	30 Typ. [1.18"] μμμμμμμμμμμμμμμμμμμμμμμμμμμμμμμμμμμμ	4 = Yellow 5 = Gray 6 = Pink 7 = Blue 8 = Red	

Elevated Mount System

Model			Features CC	omponents
SA-M30 - Black Polycarbonate SA-M30C - Gray Polycarbonate			 Streamlined black PC or Gray PC thread cover Covers M30 thread on the light base Mounting hardware included 	
Polished 304 Stainless Steel	Black Anodized Aluminum	Clear Anodized Aluminum		
SOP-E12-150SS 150 mm (6 in) long	SOP-E12-150A 150 mm (6 in) long	SOP-E12-150AC 150 mm (6 in) long	 Elevated-use stand-off pipe (½ in. NPSM/DN15) Polished 304 stainless steel, black anodized aluminum, 	
SOP-E12-300SS 300 mm (12 in) long	SOP-E12-300A 300 mm (12 in) long	SOP-E12-300AC 300 mm (12 in) long	 or clear anodized aluminum surface ½ in. NPT thread at both ends Compatible with most industrial environments 	
SOP-E12-900SS 900 mm (36 in) long	SOP-E12-900A 900 mm (36 in) long	SOP-E12-900AC 900 mm (36 in) long		Π
SA-E12M30 - Black Acetal SA-E12M30C - White UHMW			Streamlined black acetal or white UHMW mounting	db
			 base adapter/cover Connects between ½ in. NPSM/DN15 pipe and 30 mm (1-3/16 in) drilled hole Mounting hardware included 	

Pipe Mounting Flange				
Model	Features	Construction		
SA-F12	 For use elevated stand-off pipes (½ in, NPSM/DN15) M5 mounting hardware and nitrile gasket included 	Die-cast zinc base with black paint	1/2-14 NPSM 10 10 10 10 10 10 10 10 10 10 10 10 10	

Foldable Mounting Brackets	Foldable Mounting Brackets			
Model	Features	Construction		
SA-FFB12	For use with 1/2 inch stand-off pipes	Black polycarbonate	1/2-14 NPSM	
SA-FFB12C	Stainless steel hardware	Gray polycarbonate		

LMB Sealed Right-Angle Brackets

Model	Description	Construction		
LMB30RA		Black polycarbonate		
LMB30RAC	Direct-Mount Models: Bracket kit with base, 30 mm adapter, set screw, fasteners, o-rings, and gaskets	Gray polycarbonate		
LMBE12RA	Pipe-Mount Models: Bracket kit with base, ½-14 pipe	Black polycarbonate	\mathcal{Q}	
LMBE12RAC	adapter, set screw, fasteners, o-rings, and gaskets. For use with stand-off pipe (listed and sold separately)	Gray polycarbonate		

Sun Shield

K90DS	
 Use for enhanced visibility in direct sunlight conditions Polycarbonate 	

Banner Engineering Corp. Limited Warranty

Banner Engineering Corp. warrants its products to be free from defects in material and workmanship for one year following the date of shipment. Banner Engineering Corp. will repair or replace, free of charge, any product of its manufacture which, at the time it is returned to the factory, is found to have been defective during the warranty period. This warranty does not cover damage or liability for misuse, abuse, or the improper application or installation of the Banner product.

THIS LIMITED WARRANTY IS EXCLUSIVE AND IN LIEU OF ALL OTHER WARRANTIES WHETHER EXPRESS OR IMPLIED (INCLUDING, WITHOUT LIMITATION, ANY WARRANTY OF MERCHANTABILITY OR FITNESS FOR A PARTICULAR PURPOSE), AND WHETHER ARISING UNDER COURSE OF PERFORMANCE, COURSE OF DEALING OR TRADE USAGE.

This Warranty is exclusive and limited to repair or, at the discretion of Banner Engineering Corp., replacement. IN NO EVENT SHALL BANNER ENGINEERING CORP. BE LIABLE TO BUYER OR ANY OTHER PERSON OR ENTITY FOR ANY EXTRA COSTS, EXPENSES, LOSS OF PROFITS, OR ANY INCIDENTAL, CONSEQUENTIAL OR SPECIAL DAMAGES RESULTING FROM ANY PRODUCT DEFECT OR FROM THE USE OR INABILITY TO USE THE PRODUCT, WHETHER ARISING IN CONTRACT OR WARRANTY, STATUTE, TORT, STRICT LIABILITY, NEGLIGENCE, OR OTHERWISE.

Banner Engineering Corp. reserves the right to change, modify or improve the design of the product without assuming any obligations or liabilities relating to any product previously manufactured by Banner Engineering Corp. Any misuse, abuse, or improper application or installation of this product or use of the product for personal protection applications when the product is identified as not intended for such purposes will void the product warranty. Any modifications to this product without prior express approval by Banner Engineering Corp will void the product warranty. By modifications to this product specifications or update documentation at any time. Specifications and product information in English supersede that which is provided in any other language. For the most recent version of any documentation, refer to: www.bannerengineering.com.

