Call for Assistance Kits CFA Series

The Edwards 6538-G5 24 volt Call For Assistance Kit is designed for areas where a call-for-help or an emergency switch is required. The kit consists of a 6536-G5 horn/strobe for audible and visual notification, a 6537 emergency pull cord station, and a 592 transformer. Each component may also be ordered individually.

6536-G5 Horn/Strobe

The 6536-G5 Horn/Strobe is designed for use in a single gang 2" (51mm) x 4" (102mm) box typically located over the door. Each unit contains an audible horn signal which generates an 82 dBA sound pressure level at 10 ft. and a 50 cd strobe. See page 6-12.

592 Transformer

The Edwards 592 transformer is used to power the horn/strobe. It is equipped with a grounding wire and is suitable for installation in both plastic and metal boxes. See section 7, page 7-25.

6537 Pull Cord Switch

The 6537 pull cord station provides emergency call activation and reset. It has a stainless steel face plate with a DPST switch. See page 6-14.

Features and Specifications

- Kit includes 6536-G5 Horn/Strobe, 592 Transformer and 6537 Pull Cord Switch
- · Double pole single throw switch
- · Neutral white color
- · Fits single gang box
- UL 1638 listed Horn/Strobe



Strobe

Candela

50

40

17

29

25

111	Ordering Information						
ö			Transformer		Horn/Strobe		
Z	Description	Cat. No.	Primary	Secondary	Current	Lens Color	dBA at 1m/10ft.
T		6538-G5	120V AC	24V AC	0.175 A @ 24V AC1	Clear	92/82
SI SI		6556-65	120V AC	24V AC	0.125 A @ 24V DC	Clear	92/02
SSISTANCE	Call for Assistance Kit	6538A-G5	120V AC	24V AC	0.175 A @ 24V AC1	Amber	92/82
\triangleleft					0.125 A @ 24V DC		
FOR		6538B-G5	120V AC	24V AC	0.175 A @ 24V AC1	Blue	92/82
					0.125 A @ 24V DC		
CALL		6538G-G5	120V AC	24V AC	0.175 A @ 24V AC1	Green	92/82
Ň					0.125 A @ 24V DC		
0		6538R-G5	120V AC	24V AC	0.175 A @ 24V AC1	Red	92/82
					0.125 A @ 24V DC		

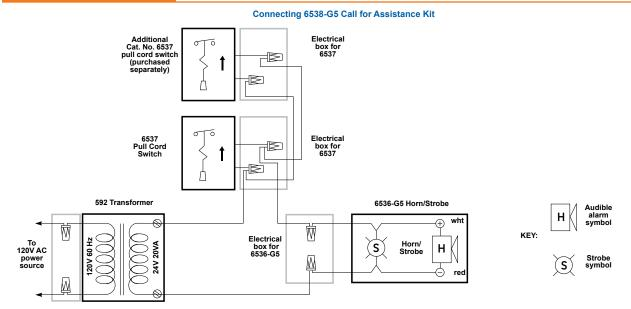
¹AC voltage frequency is 50/60 Hz



6

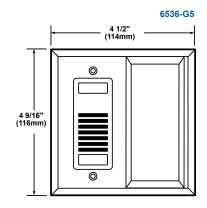
Call for Assistance Kits CFA Series

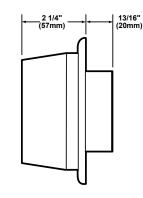
Technical Information

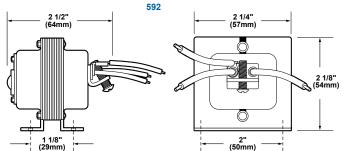


Weights and Dimensions

Cat. No.	Approx. Net Weight (lb.)	Approx.Shipping Weight (lb.)
6538-G5	1.53	1.81
6538A-G5	1.53	1.81
6538B-G5	1.53	1.81
6538G-G5	1.53	1.81
6538R-G5	1.53	1.81







6537

www.edwardssignaling.com

Page Updated 09 / 2013

EDWARDS

6-5