



# Protecting People, Industry and Productivity





### Coded Non Contact Switch







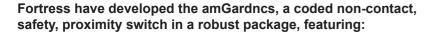


#### **Non Contact Switches**

**Fortress** 

Non-contact safety switches are interlocking devices that are designed to protect people, industry and productivity.

Non-contact safety switches are ideal for use in applications where precise guidance of guards is difficult. Due to the design they are extremely long-lasting devices that require minimal maintenance. In addition they are resistant to shock and vibrations and offer a high level of prevention against tampering.



- Stainless Steel IP69K housing, ideal for food, beverage and pharmaceutucal environments or anywhere hygiene or robustness are paramount.
- PLe Cat 4/SIL3 safety rating.
- Can be used as a coded interlock in accordance with EN14119.
- Based on solid state Hall Effect sensors that do not suffer from vibration and contact bounce.







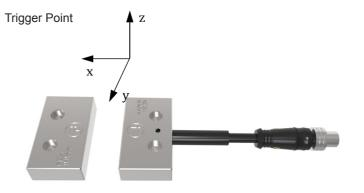




Safety Data			
Standards	IEC 60947-5-3: 2013 EN ISO 13849-1: 2008 EN62061:2005/A1: 2012 ISO 14119:2013		
Category	EN ISO13849 PLe category 4 EN62061 SIL3		
MTTF	High		
DCAVG	High		
SFF	99%		
PFH	10 <sup>-9</sup>		

amGardncs Technical Specification				
Ingress Protection	IP69K			
Ambient Temperature	-5°C to + 60°C			
Maximum Altitude	2000m			
Maximum Humidity	50%RH at 70°C			
Pollution Degree	4			
Shock (EN60068-2-27)	30gn, 11ms			
Vibration (EN60068-2-6)	10 to 55Hz, 1mm amplitude, 5min sweep cycle			
Max Operation Speed	7200 operations per minute			

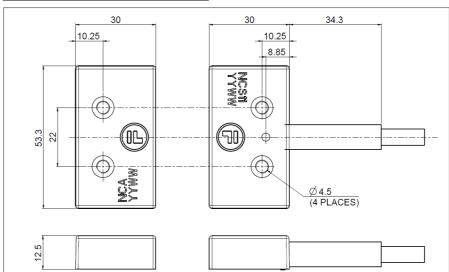
Part Number	Description	
NCS11A	Actuator and sensor with M12 8 pin male connector on 150mm lead	
NCS11	Sensor only with M12 8 pin male connector on 150mm lead	
NCS21A	Actuator and sensor with 2m lead  Sensor only with 2m lead	
NCS21		
NCA	Actuator only	

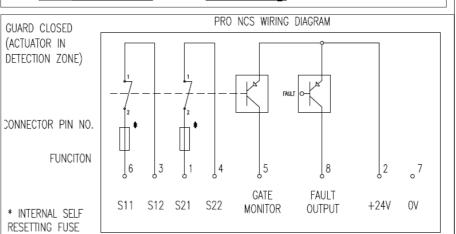


Operating Distances		
Operating Distance	20mm	
Release Distance	24mm	

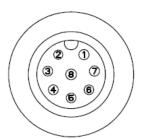
LED Operation			
Green	Actuator in detection range		
Red	Actuator out of detection range		
Amber	Amber Unit in fault state (move actuator fully out of detection zone to reset)		

#### **Dimensional Drawing**









8 PIN QD PIN VIEW

8 PIN	PRIMARY	FUNCTION
CONNECTOR	WIRE	
PIN No	COLOUR	
1	WHITE	S21
2	BROWN	+24V
3	GREEN	S12
4	YELLOW	S22
5	GREY	GATE
6	PINK	S11
7	BLUE	OV
8	RED	FAULT





# Protecting People, Industry and Productivity

### A HALMA COMPANY



Official Distributor

Fortress Interlocks Ltd

+44 (0)1902 349000

**a** +44 (0)1902 349090

sales@fortressinterlocks.com

Fortress Interlocks Europe

+31 (0)10 7536060

**a** +31 (0)10 7536050

europe@fortressinterlocks.com

Fortress Interlocks USA

+1 (859) 578 2390

**a** +1 (859) 341 2302

us@fortressinterlocks.com

Fortress Interlocks Pty Ltd

+61 (0)3 9771 5350

**a** +61 (0)3 9771 5360

australia@fortressinterlocks.com

Fortress Interlocks China

+86 (021) 6016 7611

china@fortressinterlocks.com

www.fortressinterlocks.com