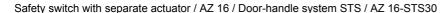
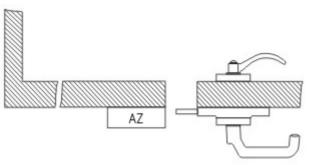
# Datasheet - AZ 16-STS30-05







(Minor differences between the printed image and the original product may exist!)

- · Latching handle
- · Suitable for all types of guard

## **Ordering details**

 Product type description
 AZ 16-STS30-05

 Article number
 101176953

 EAN code
 4030661307497

 eCl@ss
 27-27-92-16

## **Global Properties**

Product name AZ 16-STS30 Weight 1895 g

#### **Mechanical data**

emergency handle (Y/N) Yes

Shearing force 15.000 N

Actuator mounted outside

Door hinge right

#### notice

The drawings are always shown with a view to the switch.

## Included in delivery

Mounting plate for safety switch Actuator including mounting plate emergency handle including mounting plate

# Documents

Operating instructions and Declaration of conformity (es)  $573\ kB$ , 14.02.2012

Code: mrl\_az-azm-sts30\_es

Operating instructions and Declaration of conformity (it) 556 kB, 11.06.2012

Code: mrl\_az-azm-sts30\_it

Operating instructions and Declaration of conformity (de) 680 kB, 02.12.2011

Code: mrl\_az-azm-sts30\_de

Operating instructions and Declaration of conformity (fr) 556 kB, 18.09.2012

Code: mrl\_az-azm-sts30\_fr

Operating instructions and Declaration of conformity (da) 555 kB, 26.01.2012

Code: mrl\_az-azm-sts30\_da

Operating instructions and Declaration of conformity (pl) 506 kB, 21.11.2013

Code: mrl\_az-azm-sts30\_pl

Operating instructions and Declaration of conformity (jp) 612 kB, 11.06.2012

Code: mrl\_az-azm-sts30\_jp

Operating instructions and Declaration of conformity (pt) 556 kB, 11.06.2012

Code: mrl\_az-azm-sts30\_pt

Operating instructions and Declaration of conformity (en) 555 kB, 26.01.2012

Code: mrl\_az-azm-sts30\_en

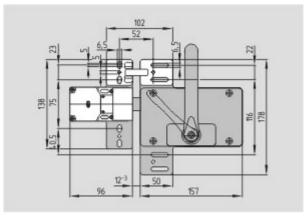
Operating instructions and Declaration of conformity (nl) 579 kB, 20.09.2012

Code: mrl\_az-azm-sts30\_nl

# **Images**



Product photo



Dimensional drawing (miscellaneous)

#### System components

#### **Accessories**



# 101147878 - SZ 415-1

- · Suitable for mounting inside and outside of the hazardous area
- To prevent inadvertent closing, e.g. during maintenance
- · For complex plant
- Prevents actuation of the switch
- · Lockout tag with 3 circular holes



#### 101147932 - SZ 415-2

- Suitable for mounting inside and outside of the hazardous area
- To prevent inadvertent closing, e.g. during maintenance
- · For complex plant
- Prevents actuation of the switch
- · Lockout tag with 3 circular holes



# 101178238 - SZ 415-1-2477

- Suitable for mounting inside and outside of the hazardous area
- To prevent inadvertent closing, e.g. during maintenance
- · For complex plant
- Prevents actuation of the switch
- Lockout tag with 5 circular holes



#### 101178237 - SZ 415-2-2477

- Suitable for mounting inside and outside of the hazardous area
- To prevent inadvertent closing, e.g. during maintenance
- For complex plant
- Prevents actuation of the switch
- · Lockout tag with 5 circular holes



### 101172607 - TFA-020

- Pre-positioning
- The actuator is independent from the centring device.
- · Smooth insertion or retraction of the actuator