Low-Peak[™] 600V Class RK1

LPS-RK – 600Vac/300Vdc, ¹/₁₀-60A, Dual Element, Time-Delay Fuses



Description: Ultimate protection Class RK1 dual element, current-limiting, time-delay fuses available with optional open fuse indication on select ratings. Time-delay – 10 seconds (minimum) at 500% of rated current.

Catalog Symbol: LPS-RK-(amp)SP (non-indicating)

LPS-RK-(amp)SPI (indicating)

Rating:

Amps - 1/10-60A

- IR 300kA Vac RMS Sym.
- 100kA DC

Agency Information:

CE, UL Listed, Guide JDDZ, File E4273

CSA Certified, Class 1422-02, File 53787

Class RK1 per CSA C22.2, No. 248.12

Catalog Numbers (amps) - Non-indicating fuses

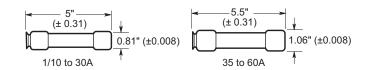
LPS-RK-1/10SP	LPS-RK-1½SP	LPS-RK-5SP	LPS-RK-20SP*
LPS-RK-%SP	LPS-RK-1%SP	LPS-RK-5%SP	LPS-RK-25SP*
LPS-RK-3/0SP	LPS-RK-1%SP	LPS-RK-6SP*	LPS-RK-30SP*
LPS-RK-1/10SP	LPS-RK-2¼SP	LPS-RK-6 ¹ / ₄ SP*	LPS-RK-35SP*
LPS-RK- ¹ / ₂ SP	LPS-RK-2½SP	LPS-RK-7SP*	LPS-RK-40SP*
LPS-RK-%SP	LPS-RK-2%SP	LPS-RK-8SP*	LPS-RK-45SP*
LPS-RK-%SP	LPS-RK-3SP	LPS-RK-9SP*	LPS-RK-50SP*
LPS-RK-1SP	LPS-RK-3 ² / ₁₀ SP	LPS-RK-10SP*	LPS-RK-60SP*
LPS-RK-1%SP	LPS-RK-3½SP	LPS-RK-12SP*	
LPS-RK-1¼SP	LPS-RK-4SP	LPS-RK-15SP*	
LPS-RK-1 ⁴ / ₁₀ SP	LPS-RK-4½SP	LPS-RK-17½SP*	

* Open fuse indication available by inserting the suffix "I," e.g., LPS-RK-15SPI. Requires 75Vac minimum voltage.

Carton Quantity and Weight

Amp Rating	Carton Qty.	
0–30	10	
35–60	10	

Dimensions - in



Features:

- Industry's only UL Listed and CSA Certified fuse with a 300kA Vac interrupting rating that exceeds requirements for virtually all applications
- Current-limitation for maximum short-circuit protection
- Easy selective coordination with all Low-Peak fuses using simple 2:1 ampacity ratio
- "No damage" Type "2" protection for IEC and NEMA starters when properly sized
- High inrush current motor protection
- Time-delay permits 130% FLA sizing for back-up motor protection
- Protection against single-phase motor damage
- Low watt loss power consumption

Applications:

- Feeder and Branch Circuits
- Motors
- Transformers
- Solenoids
- General Purpose Circuits

Recommended Fuse Blocks

Fuse Amps	1-Pole	2-Pole	3-Pole
0-30	R60030-1	R60030-2	R60030-3
35-60	R60060-1	R60060-2	R60060-3

For additional information on the R600 Series of 600 volt fuse blocks, see data sheet # 1111.

Fuse Reducers For Class R Fuses

Equipment	Desired Fuse	Catalog Numbers
Fuse Clips	(Case) Size	(Pairs) 600V
60A	30A	NO.663-R
100A —	30A	NO.216-R
100A -	60A	NO.616-R
200A	60A	NO.626-R

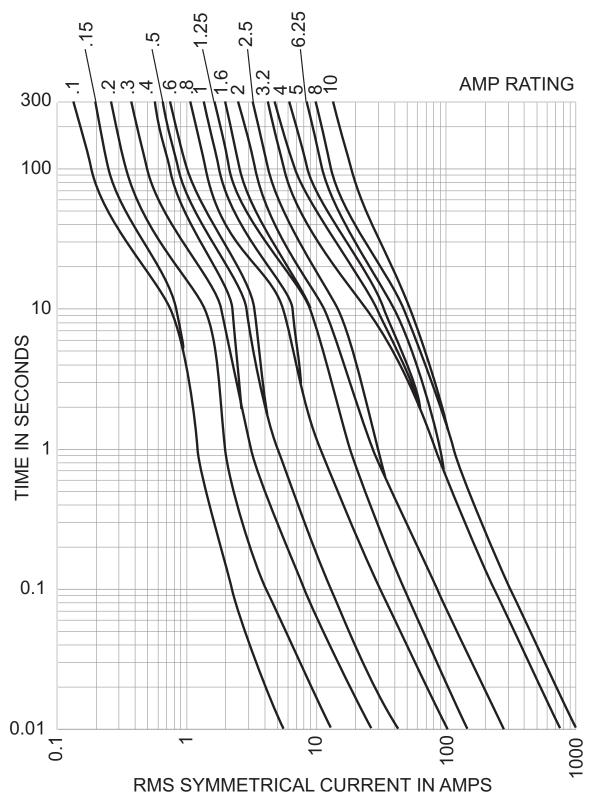
For additional information on Class R fuse reducers, see Data Sheet 1118.



LPS-RK – 600Vac/300Vdc, ¹/₁₀-60A, Dual Element, Time-Delay Fuses

Time-Current Characteristic Curves-Average Melt

1 to 10 Amps

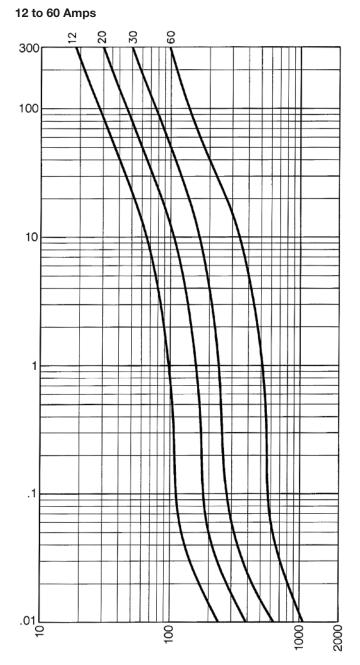


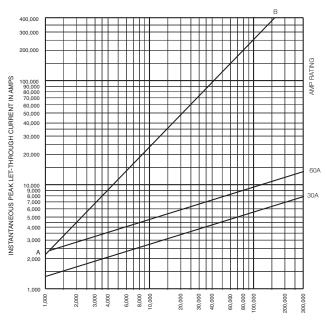
Low-Peak[™] 600V Class RK1

LPS-RK – 600Vac/300Vdc, ¹/₁₀-60A, Dual Element, Time-Delay Fuses

Time-Current Characteristic Curves-Average Melt







PROSPECTIVE SHORT-CIRCUIT CURRENT - SYMMETRICAL RMS AMPS

Current-Limiting Effects

Current-Limit	•			
Prosp.		Let-Through Current		
S.C.C.	(Apparent RMS Symmetrical Vs. Fuse Rating)			
	30A	60A		
1000	1000	1000		
2000	1000	1000		
3000	1000	1000		
5000	1000	2000		
10,000	1000	2000		
15,000	1000	2000		
20,000	2000	3000		
25,000	2000	3000		
30,000	2000	3000		
35,000	2000	3000		
40,000	2000	3000		
50,000	2000	3000		
60,000	2000	4000		
70,000	2000	4000		
80,000	2000	4000		
90,000	2000	4000		
100,000	2000	4000		
150,000	3000	5000		
200,000	3000	5000		
250,000	3000	6000		
300,000	3000	6000		

The only controlled copy of this Data Sheet is the electronic read-only version located on the Cooper Bussmann Network Drive. All other copies of this document are by definition uncontrolled. This bulletin is intended to clearly present comprehensive product data and provide technical information that will help the end user with design applications. Cooper Bussmann reserves the right, without notice, to change design or construction of any products and to discontinue or limit distribution of any products. Cooper Bussmann also reserves the right to change or update, without notice, any technical information contained in this bulletin. Once a product has been selected, it should be tested by the user in all possible applications.